

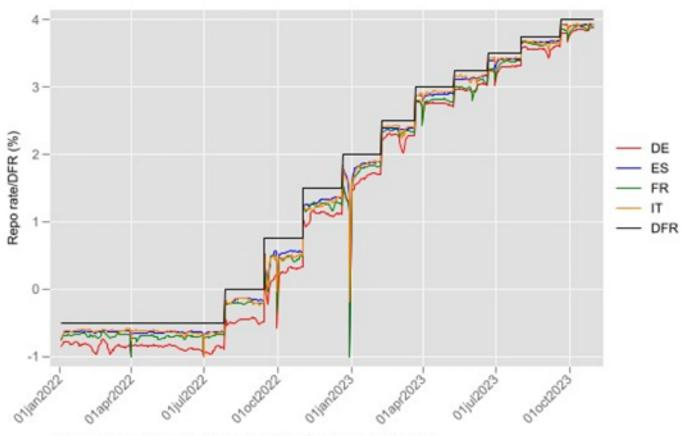
Safe Asset Scarcity and Monetary Policy Transmission By Benoit Nguyen, Davide Tomio, and Miklos Vari

Discussion by Stephan Jank (Deutsche Bundesbank)

ECB Conference on Money Markets 2023 November 9, 2020

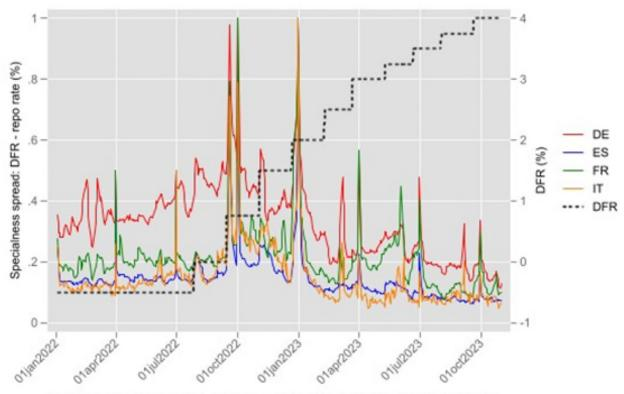
This presentation represents the author's personal opinions and does not necessarily reflect the views of the Deutsche Bundesbank or the Eurosystem.

Big picture: Rate hikes and repo rates in the Euro area



BrokerTec, S/N, repo rates below -1.0% truncated for readability

Specialness: a structural feature of the Euro area money market



Data source: BrokerTec, S/N, specialness spreads truncated at 1 ppt for readability.

- High specialness in 2022: ~40 bps for DE!
- Decline in specialness during 2022/23 (many factors: APP reduction of reinvestments? changing investor base? securities lending facilities, Deutsche Finanzagentur? ...)

This paper: How does monetary policy pass-through work in this environment?

- First-order question!
- Main findings:
 - Scarcity of government bonds reduces (delays) the transmission of rate hikes.
 - For July 2022 hike (50 bps): bond with a specialness premium of 60 bps → increase in rates only by 28 bps.
 - Measurement: Transmission is measured in a window of 5 day around DFR change.
 - Similar effects for other rate hikes in 2022, but also notable differences in magnitude.
 - Lower pass-through is also reflected in the cash market (yields).
 - Evidence that pass-through improves with repo market participation (special
 – general collateral arbitrage).

Presentation outline

- 1. Big picture and summary of results
- 2. Replication exercise
- 3. Zooming in: The rate hikes in event time. Does scarcity impair or delay the transmission of monetary policy?
- 4. Discussion on possible mechanisms

Replication of main result

Replication exercise for the July 22 rate hike:

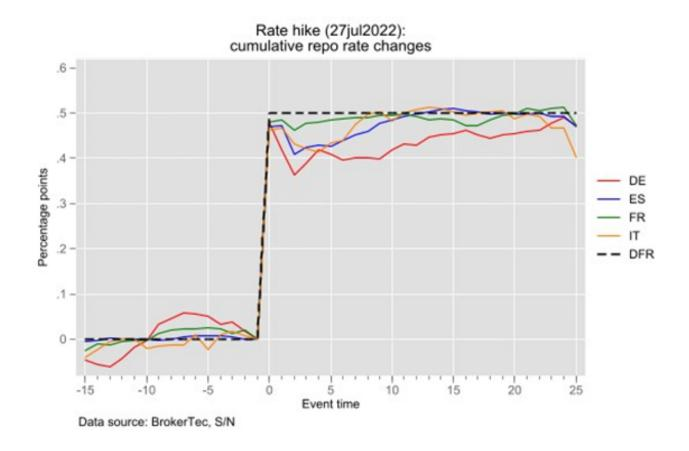
- BrokerTec (SC) data (countries: DE, ES, FR, IT), market segment: S/N
- Timing convention: settlement date, event window: +/-5 business days
- Caveats: No coverage of bilateral transactions, poor coverage of Italian sovereigns.

	(1)	(2)
	Dep. Variable: Pass-through	
Specialness	-0.46***	-0.38***
	(-5.39)	(-3.61)
Constant	0.96***	0.94***
	(66.67)	(51.91)
R2	.2111	.2695
N	253	253
Country fixed effects	No	Yes

Questions to answer with MMSR: Are there notable differences between ...

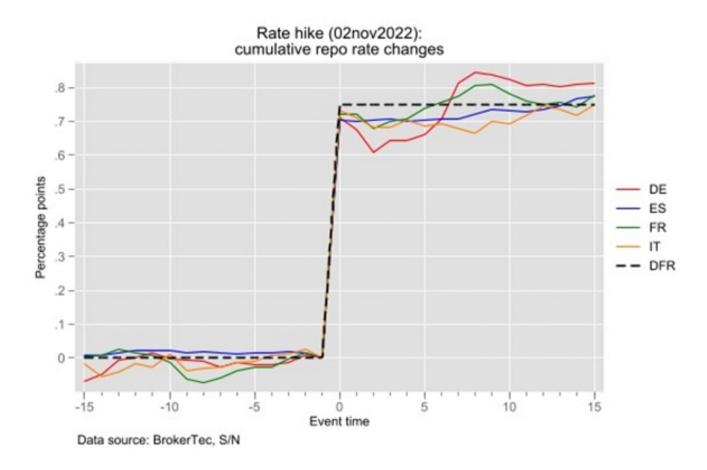
... CCP and bilateral transactions? ... repo tenors? counterparty sectors?

Rate hikes in event time



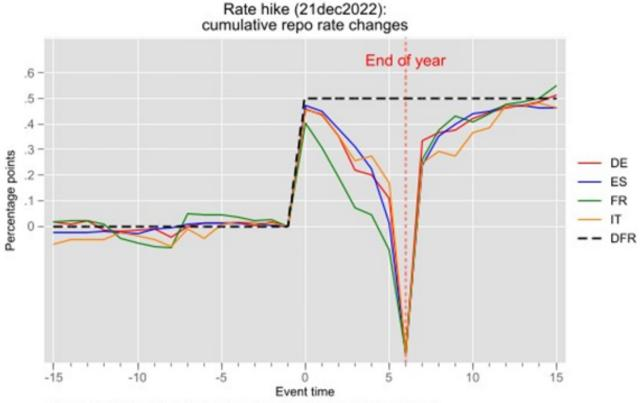
- Surprising reversal at event time t = 2 (-10 bps for DE!)
- After how many days do repo rates convergence to DFR change? (speed of adjustment)

Rate hikes in event time (cont'd)



- Similar pattern: first "reversal", then (faster) convergence to DFR change.

Rate hikes in event time (cont'd)



Data source: BrokerTec, S/N, rates truncated at -0.5 ppt for readability

- 5 day event window overlaps with end-of-year effect.
- Note: Also here convergence to DFR change after approx. 15 trading days.

Rate hikes in event time: Summary

- -Speed of adjustment surprisingly slow (in particular for July 2022).
- -Speed of adjustment seems to differ across rate hikes.
- For all rate hikes: Interesting reversal pattern at t = 2
- This may look different in the MMSR sample (especially for bilateral transactions).
- Speed of adjustment as an additional measure?
- How does the effect for yields evolve over time?
- For longer horizons one needs to properly control for other demand/supply factors in the repo market (e.g. CTD, on-the-run status, re-issuance phase, end-of-quarter effects ...)
- The horizon at which monetary policy transmission is delayed is key for any policy conclusions and the economic magnitude of funding costs.
- For the effect of specialness on funding costs see also Tischer (2021).

Mechanism: What can we learn from different rate hikes?

- Despite similar levels of scarcity in 2022, there are notable differences across rate hikes.
- The effect seems most pronounced in July.
- How does pass-through with respect to specialness behave during 2023? (lower, but still sizable levels of specialness)

	(1)
	$\Delta Spec_i$
July x $Specialness_i^{Bef}$	0.147***
	(3.85)
Sept x $Specialness_i^{Bef}$	0.130**
	(2.27)
Oct x $Specialness_i^{Bef}$	-0.00444
	(-0.07)
Dec x $Specialness_i^{Bef}$	0.0832*
	(1.95)
ISIN FE	
Time FE	Yes
Adj. R2	0.10
Obs	1295

Mechanism: Hedging demand

- Following monetary policy shocks, the demand for hedging against further rate hikes may also increase.
- -So far, this mechanism is not tested in the paper.
- -Possibly you could exploit the variation in rates hikes over time, using monetary policy shocks of Altavilla et al (2019).
- Does repo imbalance (e.g. used in Corradin & Maddaloni, 2020) as a proxy for the demand in repo markets from short sellers – increase following a positive monetary policy shock.
- And, does this influence transmission?

Mechanism: Exploit heterogeneity at dealer-customer level

- Already in the paper: Analysis of pass-through at the dealer-customer-ISIN level.
- Saturated regression: Even within dealer-customer specialness reduces pass-through.
- Additionally, you could also exploit the heterogeneity at the dealer-customer level using interaction terms.
 - Is the pass-through with respect to specialness more/less pronounced ...
 - ... for centrally-cleared or for bilateral transactions?
 - ... when dealing with less-sophisticated counterparties?
 - Possibly, this could allow you to disentangle market power explanations from lack of access to the DFR, looking at the following difference:
 - Dealer customer (bank, access to DFR)
 - Dealer customer (non-bank, no access to DFR)

Conclusion

- -Very important and interesting paper!
- More details on how the delay of monetary policy transmission evolves in event time would be useful.
- How does specialness affect pass-through over the entire tightening cycle?
- Utilize MMSR's dealer customer data to test possible mechanisms.
- Good luck with the paper!